

ADL400



General

ADL400 three phase electric meter is designed for three phase energy measurement on low voltage system. The meter meet the related technical requirements of electronic meter in the IEC62053-21 IEC62053-22 standards.

Functions

Function	Description	Provide
Measurement of kWh	kWh (positive and negative)	•
	kvarh (positive and negative)	•
9	A, B, C phase positive kWh	
Measurement of electrical parameters	U、IP、Q、S、PF、Hz	•
Measurement of harmonics	2~31ST harmonic	•
LCD Display	12 digits	
Key programming	3 keys	•
Pulse output	kWh	
Data	Maximum demanded	
	Frozen data on last 48 months, last 90days	
	Date, time	
Communication	Infrared RS485, MODBUS-RTU	•

Note:(■: means standard, □:means optional)

Parameters

■ Electric performance

Voltage	Nominal voltage	3×100V、3×380V、
		3×57.7/100V、3×220/380V
	Consumption	<10VA(Single phase)
	Impedance	>2MΩ
	Accuracy	±0.2%

Sales manager: Tim Ma

Tel/whatsapp/wechat: 86 18761599716

E-mail: tim.ma@email.acrel.cn

Website: www.acrel.gr

ADL400

Current	Maximum current	80A, 6A
	Consumption	<1VA
	Accuracy	±0.2%
Frequency	range	45∼65Hz
	accuracy	±0.2%
Energy accuracy	Active energy	Class 0.5s
	reactive energy	Class 2
Clock	accuracy	≤0.5s/d
Active Pulse	Width	80±20ms
	constant	1000imp/kWh,10000imp/kWh
Communication	Interface	RS485
	Protocol	Modbus RTU

■ Working environment

Temperature	Working	-25℃~55℃
	Storing	-40℃~70℃
Humidity	≤95%(No condensation)	
Altitude	<2000m	

Dimension drawings (Unit: mm)

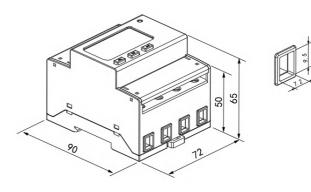


Figure 1 direct connect

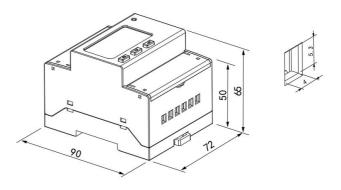


Figure 2 connect via CT

Note: The torque of direct connect should not be greater than $4.0N\cdot m_{_{\odot}}$ and the torque of connect via CT should not be greater than $2.0N\cdot m_{_{\odot}}$



Wiring and installing

Wiring

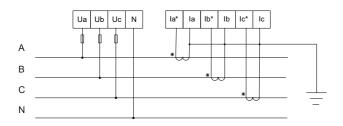


Fig 3 Three phase four lines connect via CT

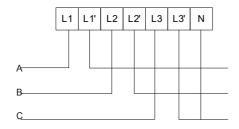


Fig 4 Three phase four lines direct connect

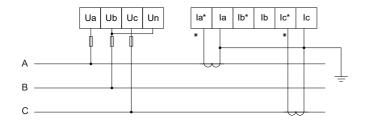


Fig 5 Three phase three lines connect via CT

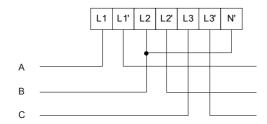


Fig6 Three phase three lines direct connect

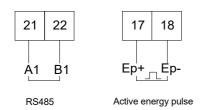


Fig 7 Communication, pulse connection

Installing



ADL400 installing

Note: DIN 35 mm rail installation.

Display examples




Total active energy



Voltage of three phase



Current of three phase



power